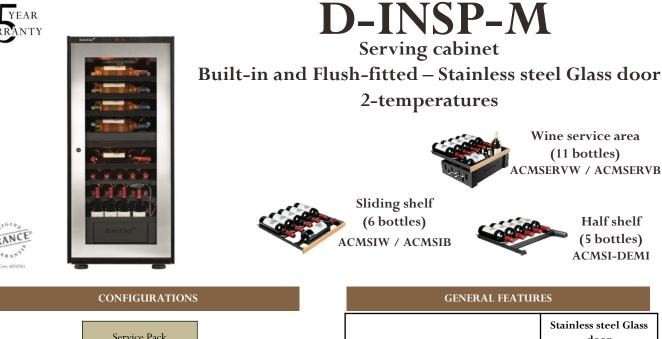
EUROCAVE



Service Pack bottle capacity ¹
51
4 sliding shelves
2 half shelves
1 Wine service area

TECHNICAL FEATURES

REGULATION

- On/Off/Standby of the display button
- Electronic regulation
- Independent temperature setting between both compartments.
- Temperature setting range from 6 to 11°C for the chilling upper part
- Temperature setting range from 13 to 18°C for the chamber lower part
- Electronic external display and settings
- LED screen

YEAR

- Backlit capacitive keys
- Visual and/or sound alarms in case of:
 - Temperature dysfunction (sound and visual)
 - Air vacuum system dysfunction (visual)
 - Sensor fault (sound and visual)
 - Open door (sound and visual)
 - Need to replace charcoal filter (visual)
- Automatic defrost

¹ Traditional Bordeaux bottles

HOT - COLD - INSULATION TECHNOLOGIES

Cold production: Cords:	 Ventilated Compressor R600a CE/UK/AU/CH/US
Heat production: Heat release: Inner material:	 Heating element Automatic, adjustable threshold Stucco aluminum
Exterior coating material: Insulation type:	 HDF (High Density Fiber) melamine-faced panels Injected polyurethane foam (59mm)

	Stainless steel Glass door
Gross weight packaged (kg)	87
Empty net weight (kg)	78
Dimensions H x W x D (mm)	1320-1380 x 594 ² x 590
Dimensions packaged H x W x D (mm)	1480 x 645 x 630

EQUIPMENT & ACCESSORIES

EQUIPMENT

• Reversible Stainless steel Glass door with soft close and door stop

• 1 removable head for air vacuum system in the lower compartment (red wine)

• Inner lighting : atmosphere lighting with the light strip and 4 LEDs. 2 under the control panel + 2 under the separation shelf (3 options: permanent, open door, disabled)

- 2 charcoal filters
- 4 adjustable feet
- Lock

ACCESSORIES

· Sliding shelves with Mains du Sommelier, open / close locking notch, setting of the Main du Sommelier at the front of the shelf. Wine service area + half shelves.

- 1 insulated separation shelf, fix. (ABS material). Storage area 6 bts
- · 6 removable bottles identifiers per sliding shelf
- 1 erasable felt-tip marker
- 1 microfiber cloth
- 1 EuroCave key ring

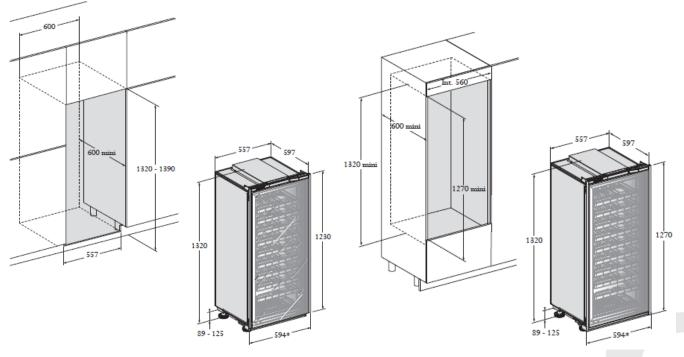
ENERGY EFFICIENCY & CONSUMPTION

Cords	230V-50Hz (R600a)
Type of door	Stainless steel
Energy efficiency class	А
Annual energy consumption AEc ³ (Kwh/year)	139
Useful volume (liters)	175
Sound emission (dB(A))	38
Ambient temperature range (°C)	12-35

² With fillers ³ Calculation based on the result obtained over 24 hrs in standard conditions (25°C / 77°F)



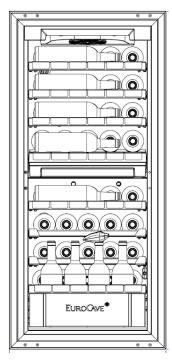
Installation diagrams



Built-in

Flush-fitted

Storage layouts



Service Pack 51 bottles