



V-INSP-S

Maturing cabinet

Built-in and Flush-fitted – Full Glass door 1-temperature







Wine service area (11 bottles) ACMSERVW / ACMSERVB





Storage shelf (up to 22 bottles) AXIHW / AXIHB



Half shelf (5 bottles) **ACMSI-DEMI**

CONFIGURATIONS

Premium Pack bottle capacity ¹	Service Pack bottle capacity ¹	Access Pack bottle capacity ¹
29	28	30
4 sliding shelves (+grid)	2 sliding shelves 1 half shelf 1 Wine service area	1 sliding shelf 1 storage shelf (+grid)

TECHNICAL FEATURES

REGULATION

- On/Off/Standby of the display button
- Electronic regulation
- Temperature setting range between 5°C and 20°C
- Electronic external display and settings
- · LED screen with backlit tactile keys
- *Visual and/or sound alarms in case of:
 - Temperature dysfunction (sound and visual)
 - Hygrometry dysfunction (visual)
 - Sensor fault (sound and visual)
 - Hygrometry limit (visual)
 - Open door (sound and visual)
 - Need to replace charcoal filter (visual)
- Automatic defrost
- Frost protection thermostat (double protection)

HOT – COLD – INSULATION TECHNOLOGIES

Cold production:

Static

Compressor R600a

Cords:

· CE/UK/AU/CH/US

Heat production:

• Heating element

Heat release:

· Automatic, adjustable threshold

Inner material.

· Stucco aluminum

Exterior coating material:

• HDF (High Density Fiber)

Insulation type:

melamine-faced panels Injected polyurethane foam

(59mm)

GENERAL FEATURES

	Full Glass door
Gross weight packaged empty (kg)	62,3
Empty net weight (kg)	53,8
Dimensions H x W x D (mm)	810-880 x 594 ² x 590
Dimensions packaged H x W x D (mm)	980 x 645 x 630

EQUIPMENT & ACCESSORIES

EQUIPMENT

- · Reversible Full Glass door with soft close and door stop
- Inner lighting: light strip and 2 LED (3 options: permanent, open door, disabled)
- Charcoal filter
- 4 adjustable feet
- Humidity cartridge
- Lock

ACCESSORIES

- ·Sliding shelves with Mains du Sommelier, open / close locking notch, setting of the Main du Sommelier at the front of the shelf
- 6 removable bottles identifiers per shelf
- 1 erasable felt-tip marker
- 1 microfiber cloth
- 1 EuroCave key ring

ENERGY EFFICIENCY & CONSUMPTION

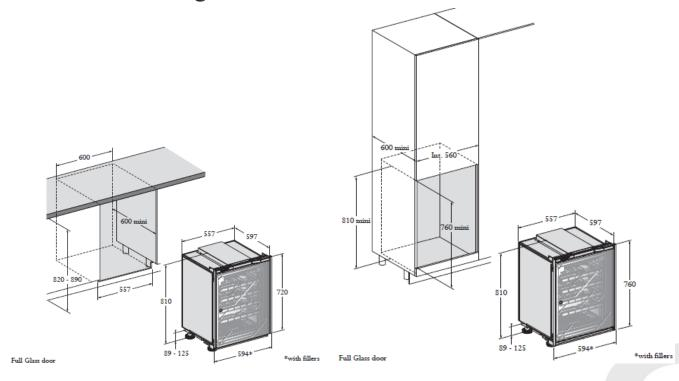
Cords	230V-50Hz (R600a)
Type of door	Full Glass
Energy efficiency class	A
Annual energy consumption AEc3 (Kwh/year)	125
Useful volume (liters)	100
Sound emission (dB(A))	38
Ambient temperature range (°C)	12-35

¹ Traditional Bordeaux bottles

² With fillers

EUROCAVE

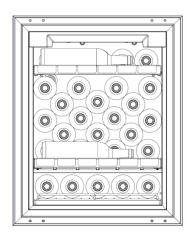
Installation diagrams



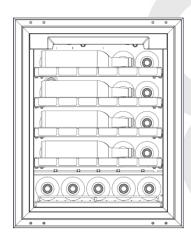
Built-in

Flush-fitted

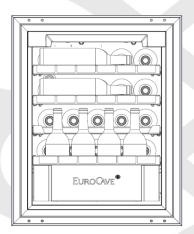
Storage layouts



Access Pack



Premium Pack



Service Pack